# FOREIGN DIRECT INVESTMENT MONITOR IN URUGUAY







APRIL 2024





# **CONTENT INDEX**

# FOREIGN DIRECT INVESTMENT MONITOR

Direct Foreign INVESTMENT (2000 - 2023)

Direct Foreign Investment by mode (USD, millions)

FDI by country of origin (total percentage, 2022)

Direct foreign investment by sector

COMAP promoted investment projects

(USD, millions)

Foreign investment projects promoted by COMAP in 2022- by sector

(Millions, USD)

Foreign investment projects promoted by COMAP in 2022- By origin (USD,

Announcements of mergers and acquisitions (M&A) - Targeted at Uruguayan

companies (2023- April 2024)

Greenfield projects announcements (2023- April 2024)

Main macroeconomic indicators

Gross fixed capital formation - (2016 - 2023)

Main Financial indicators

Credit Ratings

Country Risk Index(EmBi - pbs.)

Exchange Rate(UYU for USD)

International Reserves (Millions, USD)

Yield Curve (Uruguayan Sovereign Bonds by years, USD)



# FOREIGN DIRECT INVESTMENT MONITOR

### DIRECT FOREIGN INVESTMENT (2000 - 2023)1

	Ave	2020	2021	2022	2027	
	2000- 2012- 2011 2019		2020	2021	2022	2023
Millions US\$	1134	1173	753	2241	3456	3429
% of GDP	4,2%	2,1%	1,4%	3,7%	4,9%	4,4%

Source: Central Bank of Uruguay (BCU)

# DIRECT FOREIGN INVESTMENT BY MODE (USD, MILLIONS)<sup>2</sup>

	2013	2014	2015	2016	2017	2018	2019	2020	2021	2022	2023
Contributions	2069	1731	1390	1009	637	269	624	904	732	936	528
Reinvestments	634	809	-1250	-610	1187	1117	-611	-190	3276	3304	1303
Loans	1548	-303	945	-2220	-2414	-1397	2005	43	-2072	-784	1598
Directional FDI	4251	2236	1085	-1821	-590	-11	2018	756	1937	3456	3429

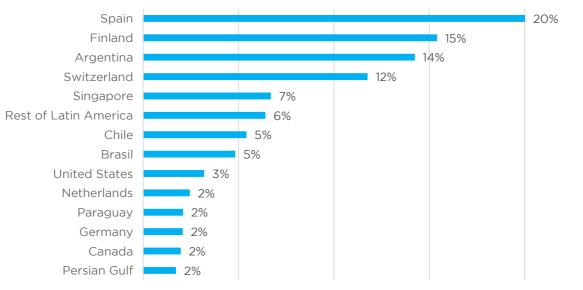
Source: Central Bank of Uruguay (BCU)

<sup>&</sup>lt;sup>1</sup> In 2017, the Central Bank of Uruguay adopted the methodology of the 6th Balance of Payments Manual. The data is net flows, so it can take negative values. Data based on this new methodology is available from the year 2012. Only Capital Participations are considered.

<sup>&</sup>lt;sup>2</sup> According to the directional principle, FDI is separated into three different flow types: capital contributions, which is the change (from one year to another) in the total value of shares of companies in foreign hands. Reinvestments reflect how much of the dividends are reinvested and therefore stay in the country. When a company reinvests its dividends, it is equivalent to a new investment, which generates a liability of the country with the foreign country. If the company decides to reinvest fewer profits, this figure will decrease. When the profit is negative, it is computed as a negative reinvestment. In the case of loans, it may be that the decrease is due to the repayment of loans to its parent companies. But they can also be new loans made to their affiliated companies abroad.







Source: Central Bank of Uruguay (BCU)

### DIRECT FOREIGN INVESTMENT BY SECTOR<sup>4</sup>

Sector	2012-2	2021	202	22	
	Millions USD Part %		Millions USD	Part %	
Insurance and Finance	5.737	33%	841	20%	
Industry	5.622	32%	1.625	38%	
Commerce	4.280	25%	1.328	31%	
Technical, Scientific and Prof. services	535	3%	65	2%	
Real Estate	307	2%	-22	-1%	
Electricity	305	2%	216	5%	
Transport and Storage	301	2%	43	1%	
Not classified	191	1%	92	2%	
Communications	173	1%	45	1%	
Agricultural	90	1%	9	0%	
Lodging	-11	0%	10	0%	
Construction	-50	0%	26	1%	
Administrative and Support services	-68	0%	33	1%	
TOTAL	17.413	100%	4.311	100%	

Source: Central Bank of Uruguay (BCU)

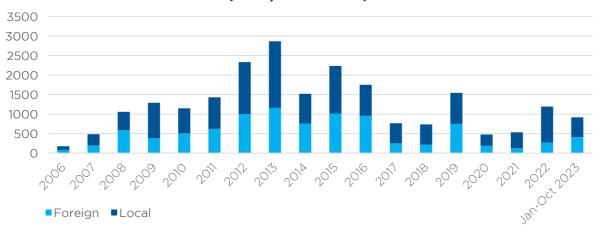
-

 $<sup>^{\</sup>rm 3}$  Only capital participations are considered.

<sup>&</sup>lt;sup>4</sup> Only Contributions and Reinvestment are considered, Loans between affiliated companies are not considered. The 2012-2021 data corresponds to the sum of the flows of all years. It includes the investment project of the UPM terminal in the port of Montevideo, for an amount of USD 484 million.

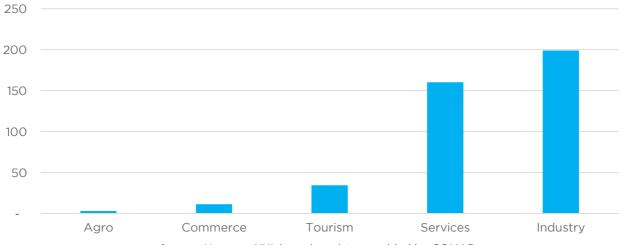


# **COMAP PROMOTED INVESTMENT PROJECTS** (USD, MILLIONS)5



Source: Uruguay XXI, based on data provided by COMAP

# FOREIGN INVESTMENT PROJECTS PROMOTED BY COMAP IN 2022-BY SECTOR (MILLIONS, USD)<sup>6</sup>



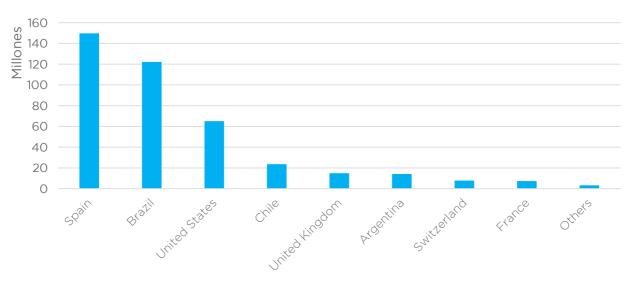
Source: Uruguay XXI, based on data provided by COMAP

<sup>&</sup>lt;sup>5</sup> Note: The Investment Law Application Commission (COMAP in Spanish) must evaluate the investment projects submitted by domestic or foreign investors to obtain tax incentives. If they comply with the requirements provided by the regulations, they are recommended for the Executive Power to grant the corresponding incentives. More information: <a href="http://comap.mef.gub.uy/">http://comap.mef.gub.uy/</a>

<sup>&</sup>lt;sup>6</sup> Latest data available in COMAP.



# FOREIGN INVESTMENT PROJECTS PROMOTED BY COMAP IN 2022- BY **ORIGIN (USD, MILLIONS)**



Source: Uruguay XXI, based on data provided by COMAP



# ANNOUNCEMENTS OF MERGERS AND ACQUISITIONS (M&A) - TARGETED AT URUGUAYAN COMPANIES (2023- APRIL 2024)

		AN COMPANI			
Date	Target Company	Transaction type	Buyer	Origin of buyer	Sector
Mar-2024	Corn and sorghum business of KWS	Livestock and agriculture	Acquisition	GDM Holding S.A.	Argentina
Mar-2024	Axamer LLC (Habitue)	Software	Acquisition	Direct Group	Mexico
Mar-2024	Business of Clorox	Health and personal care	Acquisition	Butterfly Group	Guatemala
Mar-2024	Marco Capital Inc (Marco Financial)	Finance	Minority Participation	Barn Investments Ltd; Kayyak Ventures; IDC Ventures; Arcadia Funds LLC; Florida Funders; Inter- American Development Bank (IDB); Miami Angels Squareone Capital; Neer Venture Partners	Brazil; Chili; Denmark; USA
Mar-2024	AREA OFF-1 block	Energy	Acquisition	Chevron Corp	USA
Feb-2024	Octobot	Services	Acquisition	Sparq; Harvest Partners LP	USA
Feb-2024	Pagnify	Food	Acquisition	Grupo Bimbo SAB de CV	Mexico
Ene-2024	Qualia Fintech SRL (Prometeo)	Software	Minority Participation	PayPal Ventures; PayPal Holdings Inc; Samsung NEXT; Samsung Group; Kite; Antler Elevate; DN Capital; Magma Partners	USA; South Korea; Mexico; Singapore; Chili
Ene-2024	Nirea SA (Sa Jacinto Refrigerator	Livestoci	// C/U	ISITION	ivate vestor(s)
Dic-2023	Uruguayan Payment Methods Company SA (Totalnet)	Software	Acquisition	Indra Systems SA	Spain
Dic-2013	Audical SRL	Health and personal care	Acquisition	Amplifon SpA	Italy
Dic-2023	Mar Austral SRL	Fish and seafood	Acquisition	Refrigerator Model SA (Frimosa)	Uruguay



Dic-2023   Gibur SA   Food   Acquisition						
Nov-2023         Nitis SAS (Brinta)         Software         Minority Participation         Ventures: 17Sigma; Latitude; DSTGlobal; Broadhaven Capital Partners LLC; Gilgamesh Ventures Banorte Financial Group SAB de CV         Argentina; Brazil; Cayman Islands; USA           Nov-2023         More Payment Evolution         Finance         Acquisition         Acquisition         Handriancial Group SAB de CV         Mexico Group SAB de CV         Mexico Group SAB de Group Group of CV; Cencosud SA Axo SAPI Group Group of CV; Cencosud SA Axo SAPI Group Gro	Dic-2023	Gibur SA	Food	Acquisition	Brothers SACI; Sociedad Comercial del	Argentina
Nov-2023         More Payment Evolution         Finance Primance         Acquisition         Financial Group SAB de CV         Mexico           Oct-2023         Riblinor SA (Handy)         Finance         Minority Participation         Itau Unibanco Holding SA AXO SAPI Group of CV; Cencosud SA         Brazil           Oct-2023         Vopero Inc         Software         Minority Participation         AXO SAPI Group of CV; Cencosud SA         Mexico; Chilli           Oct-2023         Resolvit Resources LLC Carape I; Alto Cielo solar power project N. Goddard Insurance (NGS Insurance) In Geattle Slaughtering and deboning plants         Energy         Acquisition         Acquisition Aon Plc         United Kingdom           Ago-2023         Salughtering and deboning plants         Livestock and agriculture         Acquisition         Minerva SA         Brazil           Jul-2023         Professional Smart Investment SRL         Finance Acquisition         Acquisition         Regency Group         Panama Parama           Jun-2023         Nocnoc Group LLC (nocnoc)         Services         Acquisition         Aiva SA         Uruguay           Jun-2023         Nocnoc Group LLC (nocnoc)         Software         Minority Participation         Aiva SA         Uruguay           Jun-2023         Nocnoc Group LLC (nocnoc)         Software         Minority Participation         Brazil; United Ringdom; United Ring	Nov-2023		Software		Ventures; 17Sigma; Latitude; DSTGlobal; Broadhaven Capital Partners LLC; Gilgamesh	Brazil; Cayman
Oct-2023         Riblinor SA (Handy)         Finance (Handy)         Minority Participation         Itau Unibance Holdings A Axo SAPI Group of CV; Cencosud SA         Brazil           Oct-2023         Vopero Inc         Software         Minority Participation         Axo SAPI Group of CV; Cencosud SA         Mexico; Chili           Oct-2023         Resolvit Resources LLC Carape I; Alto Ciclo solar power project         Services         Acquisition         Addit Consulting Cubico Sustainable Investments Ltd         United Kingdom           Ago-2023         N. Goddard Insurance (NGS Insurance)         Professional services         Acquisition         Aon Plc         United Kingdom           Ago-2023         Licattle slaughtering and deboning plants         Livestock and agriculture plants         Acquisition         Minerva SA         Brazil           Jul-2023         Panama Smart Investment SRL         Finance Participation         Acquisition         Regency Group         Panama           Jun-2023         Nocnoc Group LLC (nocnoc)         Services         Acquisition         Aiva SA         Uruguay           Jun-2023         Nocnoc Group LLC (nocnoc)         Software         Minority Participation         Partners LLC; PayPal Holdings Inc; Quona Capital, Management Ltd; GiNIA Partners         Brazil; United Kingdom; Urited Kingdom           Abr-2023         Circuito Vial Tree SA         Construction         <	Nov-2023		Finance	Acquisition	Financial Group SAB de	Mexico
Oct-2023         Vopero Inc         Software         Minority Participation (Group of CV) Gencosud SA (Group of CV) (Encosud SA (Cencosud SA)         Mexico; Chiling (Group of CV) (Encosud SA)         Mexico; Chiling (Group of CV) (Cencosud SA)         Mexico; Chiling (Group of CV) (Cencosud SA)         Mitigate (Group of CV) (Cencosud SA)         Additical (Group of CV) (Cencosud SA)         Additical (Group of CV) (Cencosud SA)         Mexico; Chiling (Consulting of Construction of Cupital (Group of CV) (Cencosud SA)         Additical (Group of CV) (Cencosud SA)         Additical (Group of CV) (Cencosud SA)         Mexico; Chiling (Centure of Cupital Sustainable (Group of Cupital Sustainable (G	Oct-2023		Finance		Itau Unibanco	Brazil
Set-2023   Resources   LLC   Consulting	Oct-2023	Vopero Inc	Software	Minority	Axo SAPI Group of CV;	Mexico; Chili
Set-2023  Carape II; Alto Cielo solar power project N. Goddard Insurance (NGS Insurance) 16 cattle slaughtering and deboning plants Retail stores under the Zara brand  Jul-2023  Jun-2023  Jun-2023  Ago-2023  Retail stores under the Zara brand Smart Insurement SRL  Jun-2023  Jun-2023  Jun-2023  Acquisition  Acquisition  Acquisition  Acquisition  Acquisition  Acquisition  Acquisition  Minerva SA  Brazil  Acquisition  Regency Group  Panama  Aiva SA  Uruguay  Participation  Jun-2023  Montevideo Labs  Services  Acquisition  Regency Group  Panama  Aiva SA  Uruguay  Participation  Jun-2023  Minority Participation  Minority Participation  Acquisition  Regency Group  Panama  Aiva SA  Uruguay  Brazil; United Kingdom; USA  Caravela Capital; Mouro Capital; Partners LLC; PayPal Holdings Inc; Quona Capital Holdings I	Oct-2023	Resources	Services	Acquisition		USA
Ago-2023 Insurance (NGS Insurance) If Cattle slaughtering and deboning plants  Retail stores under the Zara brand SRL Investment SRL  Jul-2023 Montevideo Labs  Jun-2023 Nocnoc Group LLC (nocnoc)  Jun-2023 Circuito Vial Abr-2023 Circuito Vial Apartners Acciona SA; Aberdeen Acquisition Annual services Acquisition Acquisition Annual Acquisition A	set-2023	Carape II; Alto Cielo solar power project	Energy	Acquisition	Sustainable Investments	
Ago-2023slaughtering and deboning plantsLivestock and agricultureAcquisitionMinerva SABrazilJul-2023Retail stores under the Zara brand Smart Investment SRLTradeAcquisitionRegency GroupPanamaJun-2023Montevideo LabsFinanceMinority ParticipationAiva SAUruguayJun-2023Montevideo LabsServicesAcquisitionBlend360USAJun-2023Nocnoc Group LC (nocnoc)SoftwareMinority ParticipationCaravela Capital; Mouro Capital; Broadhaven Capital Partners LLC; PayPal Holdings Inc; Quona Capital Management Ltd; IGNIA PartnersBrazil; United Kingdom; USA; MexicoAbr-2023Circuito Vial Tras SAConstructionAcquisitionAcquisitionSpain; United Kingdom	Ago-2023	Insurance (NGS Insurance)		Acquisition	Aon Plc	
Jul-2023 under the Zara brand brand  Jul-2023 Enamt Investment SRL  Jun-2023 Montevideo Labs  Nocnoc Group LLC (nocnoc)  Jun-2023 Circuito Vial Tree SA Capital Tree SA Construction  Jul-2023 Circuito Vial Tree SA Capital Tree SA Capital Tree SA Capital Capital Management Services  Acquisition Regency Group Aiva SR Regency Group Panama  Minority Participation Acquisition  Minority Participation Panama  Minority Participation Panama  Minority Participation Panama  Minority Participation Panama  Aiva SA Uruguay  Caravela Capital; Mouro Capital Partners LLC; PayPal Holdings Inc; Quona Capital Management Ltd; IGNIA Partners  Acciona SA; Aberdeen Spain; United Kingdom	Ago-2023	slaughtering and deboning plants		Acquisition	Minerva SA	Brazil
Jun-2023 Investment SRL  Jun-2023 Montevideo Labs Services Acquisition Blend360 USA  Services Acquisition Blend360 USA  Caravela Capital; Mouro Capital; Broadhaven Capital Partners LLC; PayPal Holdings Inc; Quona Capital Management Ltd; IGNIA Partners  Abr-2023 Circuito Vial Tree SA Construction Acquisition Acquisition Acquisition  Minority Participation Partners LLC; PayPal Holdings Inc; Quona Capital Management Ltd; IGNIA Partners  Acciona SA; Aberdeen Spain; United Kingdom; USA; Mexico	Jul-2023	under the Zara brand	Trade	Acquisition		Panama
Jun-2023  Labs  Services  Acquisition  Biend360  USA  Caravela Capital; Mouro Capital; Broadhaven Capital Partners LLC; PayPal Holdings Inc; Quona Capital Management Ltd; IGNIA Partners  Acciona SA; Aberdeen  Abr-2023  Circuito Vial Tres SA  Construction  Caravela Capital; Mouro Capital Partners LLC; PayPal Holdings Inc; Quona Capital Management Ltd; IGNIA Partners  Acciona SA; Aberdeen  Spain; United Kingdom	Jul-2023	Investment	Finance		Aiva SA	Uruguay
Jun-2023  Nocnoc Group LLC (nocnoc)  Software  Nocnoc Group LLC (nocnoc)  Software  Minority Participation  Minority Participation  Minority Participation  Minority Participation  Partners LLC; PayPal Holdings Inc; Quona Capital Management Ltd; IGNIA Partners  Acciona SA; Acciona SA; Aberdeen  Abr-2023  Circuito Vial Tres SA  Construction Acquisition  Capital; Mouro Capital; Brazil; United Kingdom; USA; Mexico  Spain; United Kingdom	Jun-2023		Services	Acquisition	Blend360	USA
Abr-2023 Circuito Vial Construction Acquisition Aberdeen Kingdom	Jun-2023	Nocnoc Group	Software		Capital; Mouro Capital; Broadhaven Capital Partners LLC; PayPal Holdings Inc; Quona Capital Management Ltd; IGNIA Partners	Kingdom;
	Abr-2023		Construction	Acquisition	Aberdeen	



				Management PLC	
Abr-2023	Diaverum AB	Health	Acquisition	M42	United Arab Emirates
Mar-2023	Maxi Mobility Spain SL (Cabify)	Software	Minority Participation	Orilla Asset Management SL; AXIS	Spain

Source: EMIS. Announcements of M&A of Uruguayan companies and corporations.



# **GREENFIELD PROJECTS ANNOUNCEMENTS (2023- APRIL 2024)**

Date	Investor	Website	Origin	Sector
Feb-24	XL EXTRA LARGE	www.xlshop.com.ar	Argentina	Textiles
Ene-24	Space AI	www.spaceai.com	United States	Software & IT services
Ene-24	Brownie (Textiles y Confecciones Brownie)	www.browniespain.com	Spain	Textiles
Nov-23	Marsh & McLennan (MMC)	www.mmc.com	United States	Business services
Nov-23	HJ Schryver	www.schryver.com	Germany	Transportation & Warehousing
Nov-23	Tether.to	www.bitfinex.com	Hong Kong	Communications
Oct-23	Valenziana	valenziana.com	Argentina	Consumer products
set-23	MPH Consultora	www.mphconsultora.com	Argentina	Business services
Ago-23	PcDiscount	www.pcdiscount.com.ar	Argentina	Business machines & equipment
Ago-23	Perez Alati, Grondona, Benites & Arntsen	pagbam.com/en/	Argentina	Business services
Ago-23	PcDiscount	www.pcdiscount.com.ar	Argentina	Business machines & equipment
Ago-23	Grupo Alonso	grupo-alonso.com	Spain	Transportation & Warehousing
Jul-23	Our Ecolution	www.ourecolution.com	Sweden	Building materials
Jun-23	HIF Global	www.hifglobal.com/home	Chile	Coal, oil & gas
May-23	Kalexius	www.kalexius.com	Switzerland	Business services
May-23	Ultimate Kronos Group (UKG)	www.ukg.com	United States	Software & IT services
Abr-23	Roebuck Food Group	www.roebuckfoodgroup.com	United Kingdom	Food & Beverages
Abr-23	Boltendahl International Partners	boltendahl.com	Spain	Financial services
Abr-23	MercadoLibre	www.mercadolibre.com	Argentina	Consumer products
Abr-23	Garnica Plywood Group SA	www.garnicaplywood.com	Spain	Wood products
Abr-23	Kiabi		France	Textiles
Abr-23	Mayo Clinic	www.mayo.edu	United States	Healthcare



Abr-23	Ecija	www.ecija.com	Spain	Business services
Mar-23	MoviStar	www.telefonica.com	Spain	Communications
Mar-23	Workplace Options	www.workplaceoptions.com	United States	Business services
Feb-23	Lumin	www.btgpactual.com	Brazil	Wood products
Feb-23	Selina	www.selina.com	United Kingdom	Hotels & tourism
Ene-23	Byrna Technologies	byrna.com	United States	Consumer products
Ene-23	Gloria	www.grupogloria.com	Peru	Food & Beverages

Source: Uruguay XXI<sup>7</sup>.

<sup>&</sup>lt;sup>7</sup>Source. The source used is FDI Markets from Financial Times, which collects greenfield projects mainly based on investment announcements published in the press. It is worth mentioning that projects of medium and small companies, as well as projects in regions with less coverage by the main media, have less chances of being included. It is also worth mentioning that the progress of the announced projects is not always updated, so some projects remain in the database even after being canceled. Another problem of using the project history to infer the current state of investments is that even among those that were completed, some were sold by the companies after some time.



# MAIN MACROECONOMIC INDICATORS

Indicators	2017	2018	2019	2020	2021	2022	2023
GDP (Var % per year)	1,74%	0,16%	0,93%	-7,38%	5,56%	4,71%	0,37%
GDP (US\$ Million)	64.995	65.259	62.166	53.615	60.728	70.236	77.131
Population (Millions of people)	3,43	3,43	3,44	3,44	3,44	3,44	3,44
GDP per Capita (US\$)	18.949	19.010	18.095	15.593	17.648	20.395	22.422
Unemployment rate - Annual Average (% EAP)	7,9%	8,3%	8,9%	10,4%	9,3%	7,9%	8,3%
Exchange rate (Pesos per US\$, Annual Average)	28,7	30,8	35,3	42,1	43,6	41,1	38,9
Exchange rate (Annual Average Variation)	-4,8%	7,3%	14,7%	19,2%	3,6%	-5,6%	-5,5%
Consumer Prices (Var % annually accumulated)	6,6%	8,0%	8,8%	9,4%	8,0%	8,3%	5,1%
Exports of goods and services (US\$ millions)**	16.845	17.283	17.254	13.909	19.639	22.611	24.851
Imports of goods and services (US\$ millions)**	13.367	13.973	13.504	11.431	15.134	18.993	18.865
Commercial Surplus/Deficit (US\$ millions)	3.478	3.309	3.750	2.477	4.505	3.618	5.986
Commercial Surplus/Deficit (% of GDP)	5,4%	5,1%	6,0%	4,6%	7,4%	5,2%	7,8%
Overall Fiscal Balance (% of GDP)	-3,2%	-3,9%	-4,4%	-5,8%	-4,1%	-3,4%	-3,6%
Gross capital formation (% of GDP)	15,9%	14,9%	14,1%	16,4%	18,3%	18,9%	17,3%
Gross Debt of Public Sector (% of GDP)	59,8%	58,9%	59,9%	74,5%	69,8%	67,9%	-
Foreign Direct Investment (US\$ millions)***	-590	-11	2.018	756	1.937	3.456	3429
Foreign Direct Investment (% of GDP)	-0,9%	0,0%	3,2%	1,4%	3,2%	4,9%	4,4%

Sources: Data regarding GDP, foreign trade, FDI, exchange rate, international reserves and foreign debt come from BCU; growth rates of population, literacy, unemployment, and inflation come from the National Institute of Statistics (INE in Spanish). Estimated data for 2021 based on BCU economic expectations and inflation surveys and Exante projections. Data on fiscal outcome come from the Ministry of Economy and Finance, from 2018 the figures are adjusted for the effect of Law N°19590 (fifties).

Notes: (\*) Data in red projected.

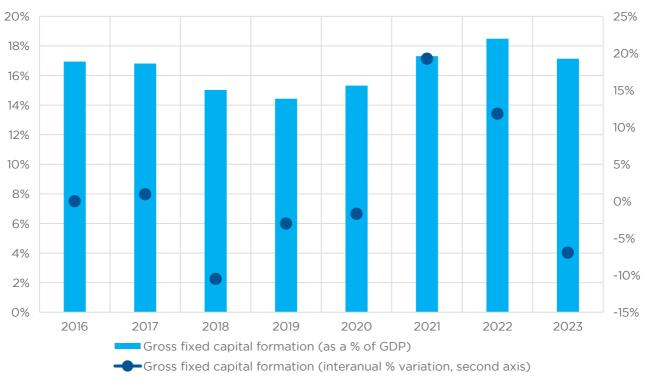
(\*\*) In 2017 the BCU adopted the methodology of the 6th balance of payments manual. Data based on this new

methodology include sale of merchandise and re-exports and are available from 2012. (\*\*\*) In 2017 the BCU adopted the methodology of the 6th balance of payments manual. The data are net flows so

they can take negative values.



# **GROSS FIXED CAPITAL FORMATION - (2016 - 2023)**



Source: Central Bank of Uruguay (BCU)

# MAIN FINANCIAL INDICATORS

Quarterly Indicators	30/6/2022	30/9/2022	30/12/2022	30/3/2023	30/6/2023	30/9/2023	30/12/2023	30/3/2024
Exchange Rate (\$ per US\$)	39,90	41,70	40,10	41,12	39,86	41,74	39,02	37,55
Reserves (Millions US\$)	15.821	15.378	15.120	15.945	15.929	16.298	16.529	16.707
Country Risk (EMBI bps.)	162,20	157,82	91,30	115,48	98,98	97,71	84,98	82,05
Interbank Interest Rates	9%	10%	11%	12%	11%	10%	9%	9%
Lending Interest Rates (US\$)	3%	4%	5%	6%	6%	6%	6%	6%
Deposit Interest Rates (US\$)	0%	0%	1%	2%	2%	3%	3%	3%

Sources: BCU, INE, MEF, JP Morgan.

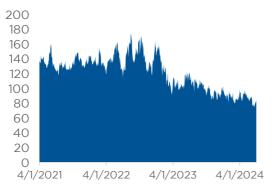


# **CREDIT RATINGS**

Agency	Foreign Currency/Long Term	Local Currency/Long Term	Outlook	Latest update
R&I	BBB+	-	Stable	Dic-23
Fitch Ratings	BBB	BBB	Stable	Jun-23
S&P	BBB+	BBB+	Stable	Abr-23
DBRS	BBB	BBB	Stable	Nov-23
Moody's	Baa1	Baa1	Stable	Mar-24
HR Ratings	A-	A-	Stable	Oct-23
JCR Agency	А	А	Stable	Nov-23

Source: Ministry of Economy and Finance (MEF)

# COUNTRY RISK INDEX (EMBI - PBS.)



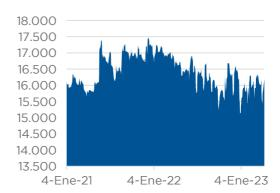
Source: JP Morgan

# EXCHANGE RATE (UYU FOR USD)



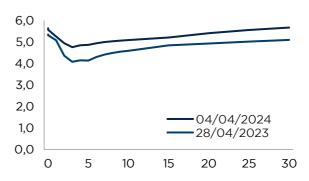
Source: Central Bank of Uruguay (BCU)

# INTERNATIONAL RESERVES (MILLIONS, USD)



Source: Central Bank of Uruguay (BCU)

### YIELD CURVE (URUGUAYAN SOVEREIGN BONDS BY YEARS, USD)



Source: Central Bank of Uruguay (BCU)





info@uruguayxxi.gub.uy

**y** in UruguayXXI